
Ten Pin Bowling: How to Improve Your Accuracy - The Ultimate Guide

Ten pin bowling is a fun and challenging sport that can be enjoyed by people of all ages. However, if you're not careful, it can be easy to develop bad habits that will lead to inaccurate bowling. This guide will teach you everything you need to know to improve your accuracy in ten pin bowling, from choosing the right equipment to mastering the proper techniques.

The first step to improving your accuracy in ten pin bowling is to choose the right equipment. This includes choosing the right bowling ball, shoes, and lane conditions.

Bowling Ball

The bowling ball is the most important piece of equipment you'll need. When choosing a bowling ball, there are a few things you need to consider:



Ten Pin Bowling: How to Improve your Accuracy

by Marie Silk

★ ★ ★ ★ ★ 4 out of 5 Language : English File size : 2012 KB Text-to-Speech : Enabled Screen Reader : Supported Enhanced typesetting: Enabled Word Wise : Enabled Print length : 12 pages Lending : Enabled



- Weight: The weight of the bowling ball should be proportionate to your body weight. A good rule of thumb is to choose a ball that is about 10% of your body weight.
- Material: Bowling balls are made from a variety of materials, including urethane, polyester, and reactive resin. Urethane balls are the most common type of ball, and they're a good choice for beginners. Polyester balls are more durable than urethane balls, but they don't hook as much. Reactive resin balls are the most expensive type of ball, but they offer the best hook potential.
- Hook potential: The hook potential of a bowling ball refers to how much the ball will curve after it hits the lane. A ball with a high hook potential will curve more than a ball with a low hook potential. If you're a beginner, it's best to choose a ball with a low hook potential.

Bowling Shoes

Bowling shoes are designed to help you slide on the lane. This will help you to deliver the ball with more accuracy. When choosing bowling shoes, it's important to make sure they fit well and that they have the right amount of slide.

Lane Conditions

The lane conditions can also affect your accuracy. The lane conditions refer to the amount of oil on the lane. A lane with more oil will be more slippery, which will make it easier to hook the ball. A lane with less oil will be less slippery, which will make it harder to hook the ball.

Once you have the right equipment, you need to master the proper techniques. This includes learning how to grip the ball, how to stand, and how to swing your arm.

Grip

The grip is one of the most important aspects of bowling. There are a variety of different grips, but the most common grip is the fingertip grip. The fingertip grip is where you place your fingers in the finger holes and grip the ball with the tips of your fingers.

Stance


The stance is also important for accuracy. The stance refers to the way you stand when you're bowling. There are a variety of different stances, but the most common stance is the square stance. The square stance is where you stand with your feet shoulder-width apart and your toes pointed forward.

Swing

The swing is the final part of the bowling process. The swing refers to the way you move your arm when you're bowling. The swing should be smooth and controlled. You should start your swing by bringing the ball back behind your head. Then, swing the ball forward and release it at the bottom of your swing.

The best way to improve your accuracy in ten pin bowling is to practice. The more you practice, the more consistent you will become. Try to practice at least once a week, and focus on your accuracy first. Once you're able to consistently hit the pocket, you can start to work on your power.

Improving your accuracy in ten pin bowling takes time and practice. However, by following the tips in this guide, you can improve your accuracy and start knocking down more pins. So, what are you waiting for? Start practicing today!



Ten Pin Bowling: How to Improve your Accuracy

by Marie Silk

Lending

4 out of 5

Language : English

File size : 2012 KB

Text-to-Speech : Enabled

Screen Reader : Supported


Enhanced typesetting : Enabled

Word Wise : Enabled

Print length : 12 pages




: Enabled



Unlocking the Secrets of Corporate Finance: Explore the Essential Third Edition of Fundamentals of Corporate Finance

In the ever-evolving world of business, a solid understanding of corporate finance is indispensable. The third edition of 'Fundamentals of Corporate Finance' serves as a...



Uncover the Depths of Steinbeck's 'Of Mice and Men' with Course Hero's In-Depth Study Guide

Unlock New Insights and Conquer Your Exams Embark on an enriching literary journey with Course Hero's Study Guide for John Steinbeck's iconic novel, 'Of Mice and...